

**Cambridge International Examinations** Cambridge International General Certificate of Secondary Education

	CANDIDATE NAME		
	CENTRE NUMBER		CANDIDATE NUMBER
*			
0	PHYSICS		0625/21
٥	Paper 2 Core		October/November 2014
			1 hour 15 minutes
0	Candidates ans	wer on the Question Paper.	
9691108524	No Additional M	aterials are required.	

## **READ THESE INSTRUCTIONS FIRST**

Write your Centre number, candidate number and name on all the work you hand in. Write in dark blue or black pen.

You may use an HB pencil for any diagrams or graphs. Do not use staples, paper clips, glue or correction fluid. DO NOT WRITE IN ANY BARCODES.

Answer all questions.

Electronic calculators may be used.

You may lose marks if you do not show your working or if you do not use appropriate units. Take the weight of 1 kg to be 10 N (i.e. acceleration of free fall =  $10 \text{ m/s}^2$ ).

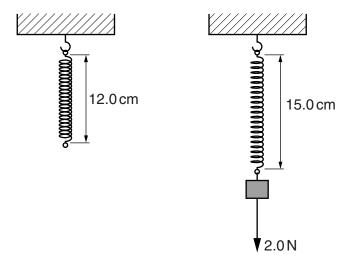
At the end of the examination, fasten all your work securely together. The number of marks is given in brackets [] at the end of each question or part question.

The syllabus is approved for use in England, Wales and Northern Ireland as a Cambridge International Level 1/Level 2 Certificate.

This document consists of **19** printed pages and **1** blank page.



1 A student hangs a spring vertically from a hook, as shown in Fig. 1.1.





(a) Describe how the length of the spring can be measured accurately, after it has been hung from the hook.

	[3]
 	[3]

(b) With no load, the spring is 12.0 cm long.

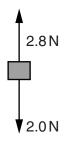
With a load of 2.0N on the end of the spring, its length is 15.0cm.

Calculate the extension of the spring.

extension = ..... cm [1]

(c) The load is attached to the spring and then released.

Fig. 1.2 represents the forces acting on the load just after it is released.





Calculate the resultant force acting on the load and give its direction.

[Total: 6]

2 A steel object has **5 kg** stamped on its side, as shown in Fig. 2.1.





(a) Express 5.0 kg in grams.

- 5.0 kg = ..... g [1]
- (b) The density of the steel is  $7.81 \text{ g/cm}^3$ .

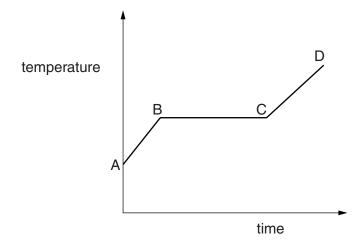
Calculate the volume of the object.

volume = ......cm<sup>3</sup> [3]

[Total: 4]

3 (a) Use words from the list below to complete the sentences about work and energy.

	initial acceleration					
	distance moved					
	force exerted					
	potential energy					
	time taken					
	An object is dragged across a rough surface. In order to find the work done on the object, it is					
	necessary to know the					
	To calculate the power, it is also necessary to know the					
(b) A machine working in a factory actually uses more energy than is needed to do the involved in.						
	Suggest why this is so.					
	[2]					
	[Total: 5]					





At the temperature indicated by point A on Fig. 4.1, the substance is in the solid state.

State what is happening to the substance

	(i)	in the region AB,
	(ii)	in the region BC,
	(iii)	in the region CD.
		[3]
(b)	Sug 0°C	gest why ice at 0 $^\circ\text{C}$ is more effective for cooling a drink than the same mass of water at .
		[2]

(c) Steam is pumped into cold water in a container.

State and explain what happens to the temperature of the water in the container.
statement
explanation
[2]
State and explain what happens to the mass of water in the container.
statement
explanation
[2]
[Total: 9]

**5** Fig. 5.1 shows a girl standing some distance away from a rock face. She has a flat piece of wood in each hand.

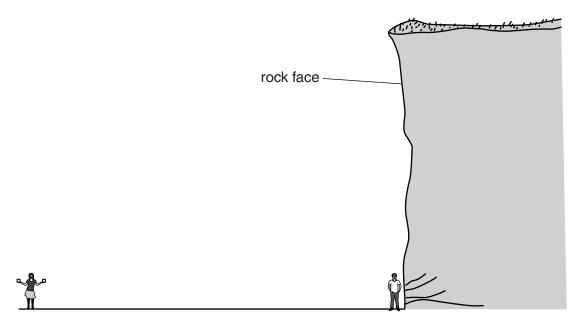


Fig. 5.1 (not to scale)

When the girl bangs the two pieces of wood together, they make a loud sound. A short time later she hears the sound again.

(a) Why does she hear this second sound?

.....[1]

(b) The time interval between the two sounds is 1.8s. Sound travels at 330 m/s in air.

Calculate the distance of the girl from the rock face.

distance = ..... m [3]

(c) A boy standing very close to the rock face only hears one sound.How long after the girl makes the sound does he hear this sound?

time interval = .....s [1]

(d) State two ways in which a sound wave is different from a light wave.

1	
~	
2	)
	[2]
	[2]

[Total: 7]

(a)	Des	scribe
	(i)	how a dry cloth can be used to charge a plastic rod,
	(ii)	how the rod may be tested to check that it is charged.
		[2]
(b)	A la	dy has been riding in a car with plastic-covered seats. She gets out of the car. She touches
()		door handle when her feet are on the ground. She experiences an electric shock.
	Sug	igest why this happens.
		[2]
		[Total: 4]

**7** Fig. 7.1 is a ray diagram representing the formation of an image by a converging lens.

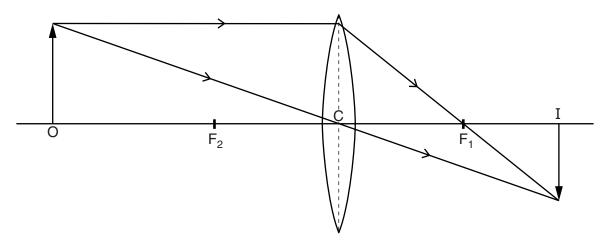



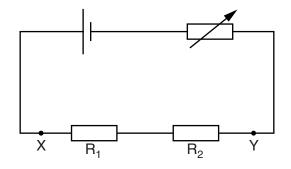
Fig. 7.1

 $\rm F_1$  and  $\rm F_2$  are the two principal focuses of the lens. The object is at O and its image is at I.

- (a) On Fig. 7.1,
  - (i) accurately mark the focal length of the lens and label it *f*, [2]
  - (ii) from the top of the object, draw the path of the ray that passes through F<sub>2</sub>, until it reaches the image.
- (b) Where would a screen need to be placed in order to see a focused image? Tick one box.



8 The electric circuit in Fig. 8.1 contains a cell, two resistors and another component.






- (a) (i) Name the component that is shown in Fig. 8.1 by the symbol
  - (ii) What is the function of this component in the circuit?

.....

[2]

(b) (i) What flows in the circuit in order to create the current in the circuit? Tick one box.



- (c) Resistor  $R_1$  has a resistance of  $8\Omega$  and resistor  $R_2$  has a resistance of  $12\Omega$ .

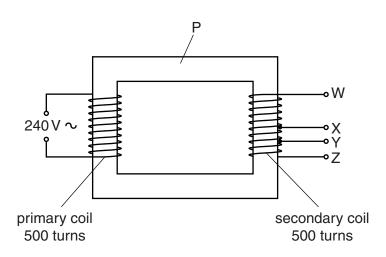
Calculate the combined resistance of  $\rm R_1$  and  $\rm R_2$  when arranged as in Fig. 8.1.

resistance = .....  $\Omega$  [2]

[2]

- (d) R<sub>1</sub> and R<sub>2</sub> are removed from the circuit and then re-connected between X and Y, so that they have a different combined resistance.
  - (i) In the space below, draw the circuit showing  $R_1$  and  $R_2$  connected in this different way.

**9** Fig. 9.1 shows a transformer used to allow lamps of different voltage ratings to be operated from a 240V mains supply.





The primary coil and the secondary coil both have 500 uniformly-wound turns.

Electrical connections to the secondary coil can be made at four places, W, X, Y and Z.

(a) The piece of metal P provides a magnetic link between the coils.

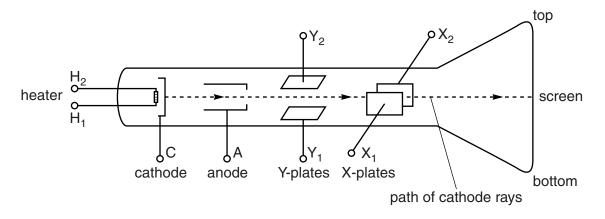
State

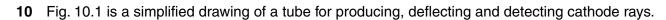
- (i) the name of this part of the transformer, .....
- (ii) the metal from which P is made. .....
- (b) A lamp, designed to light at normal brightness with a 120V supply, lights normally when connected between W and X.

Calculate the number of turns between W and X.

number of turns =.....[3]

[2]







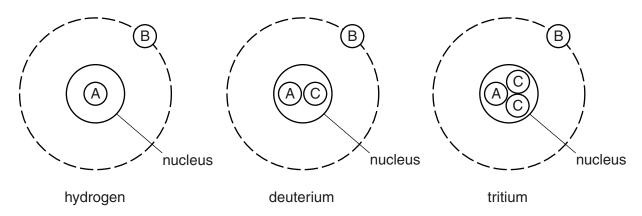
The cathode rays are represented by the broken line in Fig. 10.1.

(a) Which particles make up cathode rays? .....[1] (b) How does the screen show the presence of cathode rays? .....[1] (c) Between which two of the labelled terminals should a potential difference be connected in order to make the cathode hot, (i) ..... and ..... [1] (ii) accelerate the cathode rays along the tube, ..... and ..... [1] deflect the cathode rays to the top of the screen. (iii) ..... and ..... [1] (d) In (c)(iii), which of the two terminals should be made (i) positive,..... (ii) negative? .....

[1]

[Total: 6]

- 17
- **11** Fig. 11.1 represents the atomic structure of three neutral atoms.





- (a) What letter in Fig. 11.1 is used to represent
  - (i) an electron, .....
  - (ii) a proton, .....
  - (iii) a neutron? .....

(c) All three atoms may be represented by the chemical symbol H. Hydrogen can be represented in nuclide notation as <sup>1</sup><sub>1</sub>H.

Write down the nuclide notation for

- (i) deuterium, .....
- (ii) tritium.

[2]

[2]

[Total: 5]

12 350 dice are made from small cubes of wood with one face painted blue, as shown in Fig. 12.1.

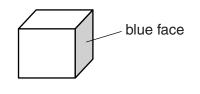


Fig. 12.1

Throwing large numbers of dice represents radioactive decay.

The 350 dice are thrown on a bench. All those dice that land with the blue face uppermost are removed. They are regarded as having "decayed".

The remaining dice are then thrown again, and the "blue-uppermost" dice are removed. This process is repeated until the number of dice remaining is quite small.

The table below shows the number of dice remaining after each throw.

throw	0	1	2	3	4	5	6	7	8	9	10	11	12	13	14
number of dice remaining	350	289	237	201	168	138	115	94	79	67	59	50	41	39	35

On Fig. 12.2, points have been plotted for some of the readings in the table.

- (a) On Fig. 12.2, plot the first five points and draw the best smooth curve for all the points. [3]
- (b) (i) Complete the sentence below.

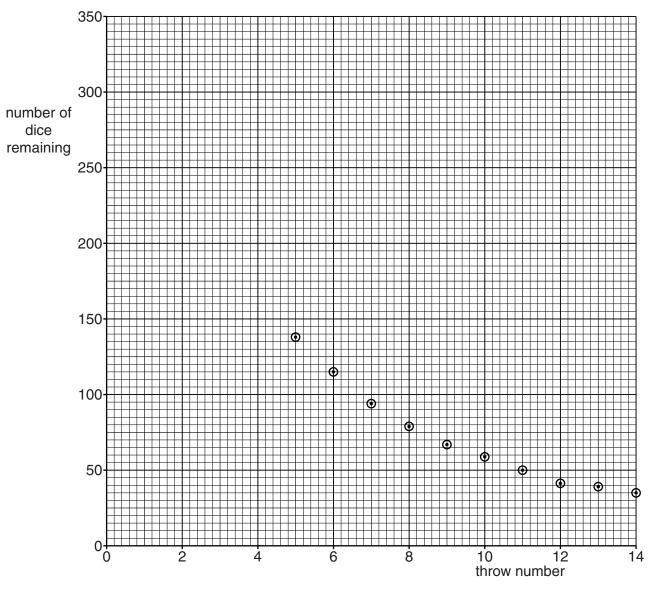
The half-life of a radioactive substance is the time taken to reduce the number of nuclei

of the original sort to ...... its original value. [1]

(ii) Throwing dice obeys the same laws as radioactive decay.

From your graph in Fig. 12.2, find the "half-life" of dice, showing clearly on Fig. 12.2 how you obtained your answer.

"half-life" of dice = ..... throws [3]





- (iii) The experiment is repeated with 800 dice.
  - 1. Suggest how many throws it takes to reduce the number of dice to 400.

2. Explain your answer.

[Total: 9]

## **BLANK PAGE**

20

Permission to reproduce items where third-party owned material protected by copyright is included has been sought and cleared where possible. Every reasonable effort has been made by the publisher (UCLES) to trace copyright holders, but if any items requiring clearance have unwittingly been included, the publisher will be pleased to make amends at the earliest possible opportunity.

Cambridge International Examinations is part of the Cambridge Assessment Group. Cambridge Assessment is the brand name of University of Cambridge Local Examinations Syndicate (UCLES), which is itself a department of the University of Cambridge.